Assembly Line Scrapbooking

Club Scrap® *Special Edition*

Soft Southwest

Materials:

- *Soft Southwest* Collection
  - (2) 12x12 *Celebrate* Light Green Print
  - (2) 12x12 *Retro* Light Green Plain
  - 12x12 *Gratitude* Duplex Plain
  - 12x12 *Gratitude* Gray Print
  - (2) 12x12 *Simplicity* Tan Print
  - (2) 12x12 *Color in Black and White* Tan Plain
  - (2) 8.5x11 *Poetic* Peach Plain
  - (2) 8.5x11 *Adobe* Clay Plain (Smooth)
  - (2) 8.5x11 *Fossils* Rust Plain (Textured)
  - (2) 4.25x5.5 *Serengeti* Light Teal Cutouts

Tools and Supplies:

- 12” Paper Trimmer
- Adhesive
- 3x13” CS® Grid Ruler

Measurement Conversions:
.25 = ¼”
.5 = ½”
.75 = ¾”

LB = Left Base Paper
RB = Right Base Paper

All rights reserved ©2012, Club Scrap, Inc.
(888) 634-9100 • www.clubscrap.com • email: info@clubscrap.com

Layout 1 & 2



- ▫ (2) 12x12 Light Green Plain (LB&RB)
- ▫ 12x12 Tan Print
- ▫ 12x12 Light Green Print
- ▫ (2) 8.5x11 Clay Plain (Smooth)
- ▫ 8.5x11 Peach Plain
- ▫ Teal Cutouts

1. Trim the 12x12 Tan Print at 8.5”. Cut the 8.5x12 horizontally at 10.25”. (Consult the diagram for paper orientation during cutting.)
2. Cut the 8.5x11 Peach Plain vertically at 4.25”. Trim each 4.25x11 horizontally at 5.5”.
3. Trim the 8.5x11 Clay Plain horizontally at 8.25”. Cut the 8.25x8.5 horizontally at 4.25”. Cut the 2.75x8.5 horizontally at 8.25, 5.5 and 2.75”.
4. Cut the 12x12 Light Green Print at 9.5”. Trim the 9.5x12 horizontally at 10”. Cut the 2x9.5 horizontally at 8.5”. (Consult diagram for paper orientation.)





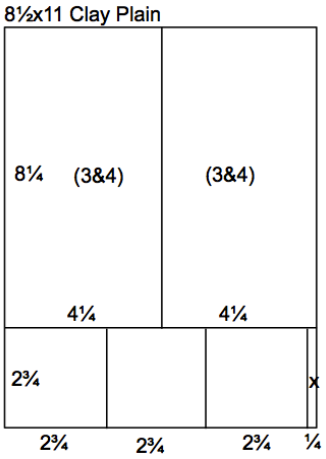

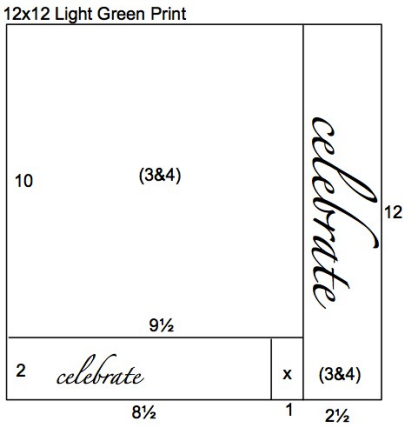

All rights reserved ©2012, Club Scrap, Inc.

Layout 3 & 4

- 12x12 Tan Print (LB)
- 12x12 Gray Print (RB)
- 12x12 Duplex Plain
- 8.5x11 Rust Plain (Textured)
- 8.5x10.25 Tan Print (From 1&2)
- (2) 4.25x8.25 Clay Plains (From 1&2)
- 9.5x10 Light Green Print (From 1&2)
- 2.5x12 Light Green Print (From 1&2)
- Teal Cutouts

1. Cut the 12x12 Duplex Plain at 11.75 and 6”. Trim the 6x12 horizontally at 8 and 4”. Cut the 5.75x12 horizontally at 11.25, 7.5 and 3.75”.
2. Trim the 8.5x11 Rust Plain horizontally at 6.25”. Cut the 6.25x8.5 horizontally at 4.25”. Trim the 4.75x8.5 horizontally at 6.75”. Cut the 1.75x4.75 horizontally at 3.5”.

12x12 Duplex Plain

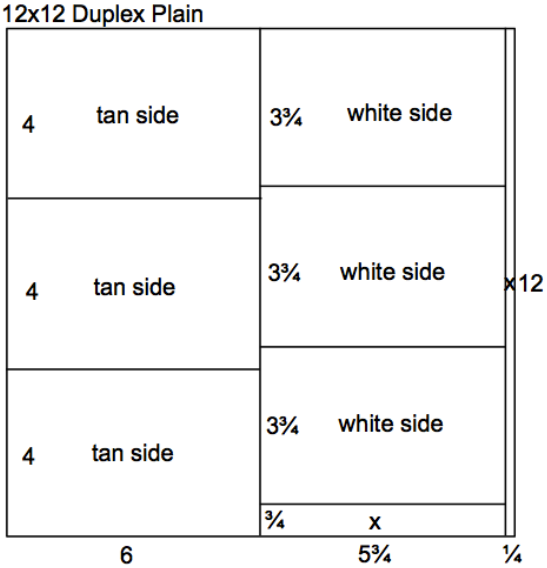

8½x11 Rust Plain



All rights reserved ©2012, Club Scrap, Inc.

Layout 5 & 6

- (2) 12x12 Tan Plain (LB&RB)
- 12x12 Light Green Print
- 8.5x11 Rust Plain (Textured)
- 8.5x11 Peach Plain
- (2) 4.25x6.25 Rust Plains (From 3&4)
- 1.75x8.5 Rust Plain (From 3&4)
- Teal Cutouts

1. Cut the 12x12 Light Green print at 8.5”. (See diagram for paper orientation.)
2. Trim the 8.5x11 Peach Plain vertically at 5”. Trim the 5x11 horizontally at 7”. Cut the 3.5x11 horizontally at 10, 7.5, 5 and 2.5”.
3. Cut the 8.5x11 Rust Plain horizonatlly at 10.25 and 6.25”. Trim the 6.25x8.5 horizontally at 4.25”.

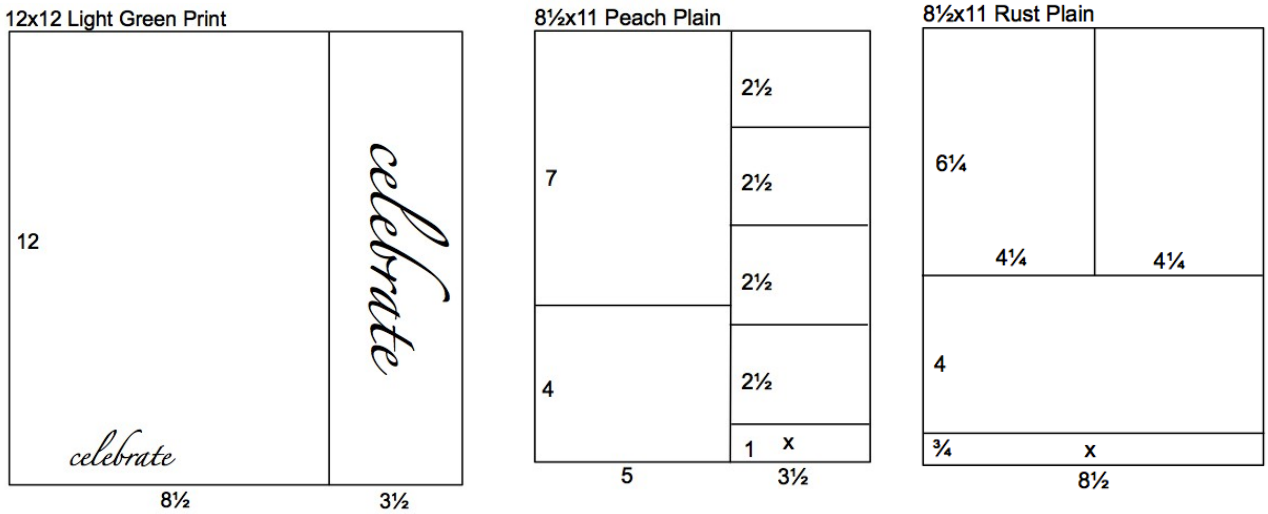

All rights reserved ©2012, Club Scrap, Inc.