Assembly Line Scrapbooking

Club Scrap® Special Edition

Blueberry Hill

Materials:

- ☐ (2) 12x12 *Arts 'n Crafts* Light Blue Plain
- ☐ (3) 12x12 *All That Jazz* Brown Print
- ☐ (3) 12x12 *Scholarship* White Plain
- ☐ (2) 12x12 *All that Jazz* Green Plain
- ☐ (2) 12x12 *Scholarship* Dark Blue Print
- ☐ (2) 8.5x11 *All That Jazz* Green Plain
- ☐ (2) 8.5x11 *Scholarship* Dark Blue Plain
- ☐ *Solstice* White Cutaparts

Tools:

- ☐ 12" Paper Trimmer
- ☐ 3x13" CS Grid Ruler
- ☐ Adhesive
- ☐ Scissors

Fraction to Decimal Conversions
1/8" = .125" 1/2" = .5" 7/8" = .875"
1/4" = .25" 5/8" = .625"
3/8" = .375" 3/4" = .75"

All rights reserved ©2012,
Club Scrap, Inc.

(888) 634-9100 • www.clubscrap.com • email: info@clubscrap.com

Layout #1 and #2

- ☐ 12x12 Light Blue Plain (LB)
- ☐ (2) 12x12 White Plains (RB)
- ☐ 12x12 Brown Print
- ☐ 12x12 Green Plain
- ☐ 8.5x11 Green Plain
- ☐ 8.5x11 Dark Blue Plain
- ☐ Cutaparts

1. Trim the 12x12 Brown Print at 6”.

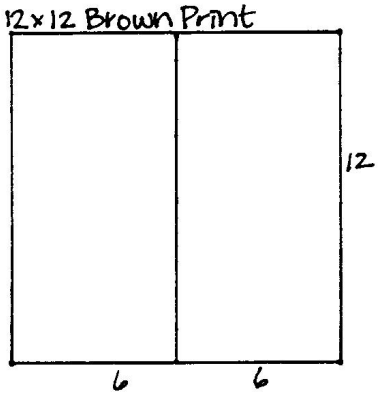

2. Cut the 12x12 White Plain at 11.75 and 8”. Trim the 8x12 horizontally at 10.5”. Cut the 3.75x12 horizontally at 11.25, 7.5, and 3.75”.

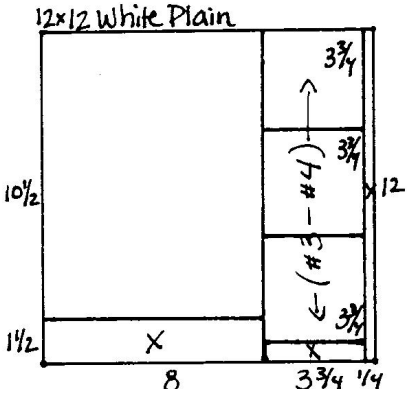

All rights reserved ©2012, Club Scrap, Inc.

3. Trim the 12x12 Green Plain at 11.75 and 6”. Cut the 6x12 horizontally at 8 and 4”. Trim the 5.75x12 horizontally at 11.25, 7.5, and 3.75”.

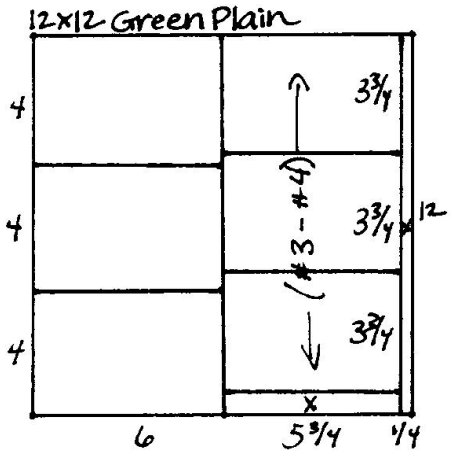

4. Cut the 8.5x11 Dark Blue Plain horizontally at 10.5 and 6.25”. Trim the 6.25x8.5 horizontally at 4.25”. Cut the 4.25x8.5 horizontally at 6.25”.

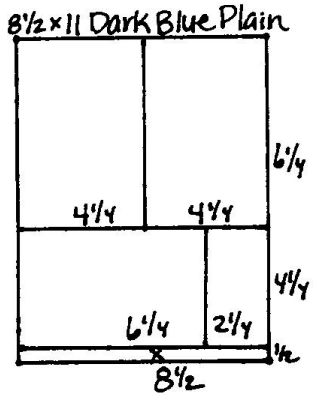

All rights reserved ©2012, Club Scrap, Inc.

Layout #3 and #4



- ☐ 12x12 Dark Blue Print (LB)
- ☐ (2) 12x12 Brown Prints (RB)
- ☐ 12x12 Light Blue Plain
- ☐ 8.5x11 Dark Blue Plain
- ☐ (3) 3.75x5.75 Green Plains (From #1-2)
- ☐ (3) 3.75x3.75 White Plains (From #1-2)
- ☐ Cutaparts

1. Trim one 12x12 Brown Print at 6”. Cut each 6x12 horizontally at 8 and 4”.

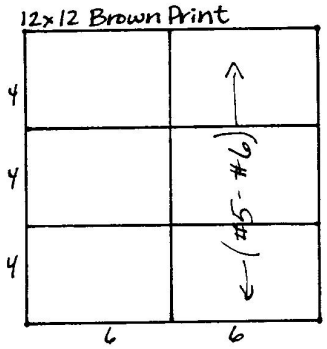

2. Cut the 12x12 Light Blue Plain at 11.5, 11, and 7”. Trim the 7x12 horizontally at 10 and 5”. Cut the 2x7 horizontally at 6, 4, and 2”. Trim the 4x12 horizontally at 8 and 4”.

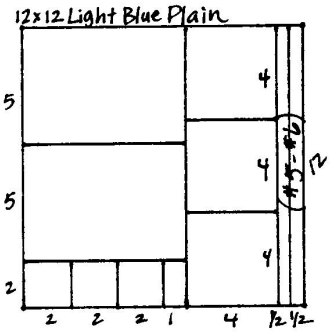

All rights reserved ©2012, Club Scrap, Inc.

Layout #5 and #6



- ☐ 12x12 White Plain (LB)
- ☐ 12x12 Green Plain (RB)
- ☐ 12x12 Dark Blue Print
- ☐ 8.5x11 Green Plain
- ☐ (2) .5x12 Light Blue Plains (From #3-4)
- ☐ (3) 4x6 Brown Prints (From #3-4)
- ☐ Cutaparts

1. Trim the 12x12 Dark Blue Print at 7”.

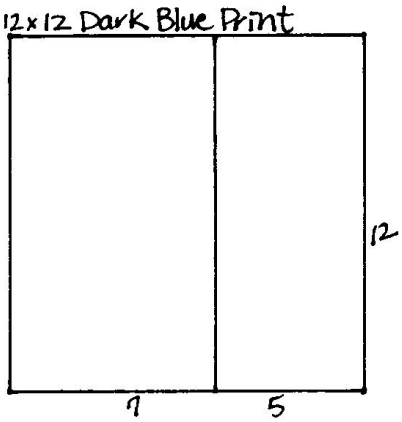

2. Cut the 8.5x11 Green Plain vertically at 4.25”. Trim each 4.25x11 horizontally at 5.5”.

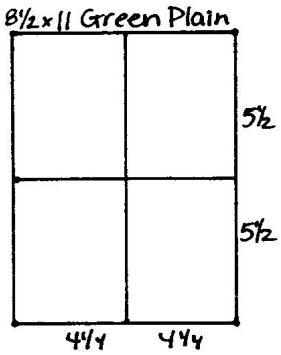

All rights reserved ©2012, Club Scrap, Inc.

(888) 634-9100 • www.clubscrap.com • email: info@clubscrap.com