

Club Scrap® FFC Special Edition

"Beach Party"

Supplies:

- ☐ (4) 12x12 Topaz Foil Print
- ☐ (2) 12x12 Dark Aqua Plain
- ☐ (2)12x12 Green Plain
- ☐ (2)12x12 White Plain
- ☐ (2) 12x12 Topaz Foil Print
- ☐ (2) 8.5x11 Green Handmade
- ☐ (2) 8.5x11 Light Aqua Print
- ☐ 8.5x11 White Plain
- ☐ Exceptional Cutouts

Tools:

- ☐ 12" Paper Trimmer
- ☐ 3x13" CS Grid Ruler
- ☐ Adhesive
- ☐ Scissors
- ☐ Palette Black Ink

Fraction to Decimal Conversions
1/8" = .125" 1/2" = .5" 7/8" = .875"
1/4" = .25" 5/8" = .625"
3/8" = .375" 3/4" = .75"

The edges of many pages, photo mattes, and other elements have been edged with black ink; however, instructions to do so are not included below.

All rights reserved ©2009,
Club Scrap, Inc.

(888) 634-9100 • www.clubscrap.com • email: info@clubscrap.com

Layout #1 and #2



- ☐ (2) 12x12 Topaz Foil Print
- ☐ 12x12 White Plain
- ☐ 12x12 Green Plain
- ☐ 8.5x11 Light Aqua Print
- ☐ Exceptional Cutouts

1. Trim the 12x12 White Plain at 6”. Cut each 6x12 horizontally at 8 and 4”. Trim on 4x6 horizontally at 4 and 2”. Cut each 2x4 horizontally in half at 2”.

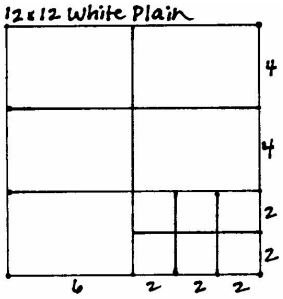

2. Cut the 12x12 Green Plain at 10, 8, 6, and 4”. Trim two 2x12 strips horizontally at 10, 8, 6, 4, and 2”.

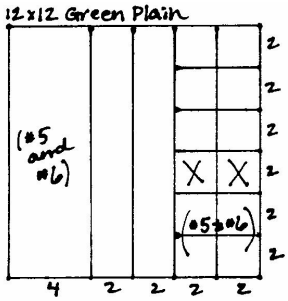

3. Trim the 8.5x11 Lt. Aqua Print horizontally at 5”.

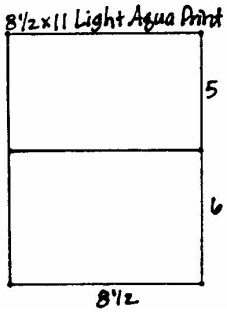

All rights reserved ©2008, Club Scrap, Inc.

Layout #3 and #4



- ☐ (2) 12x12 Dark Aqua Plain
- ☐ 12x12 Green Plain
- ☐ 12x12 White Plain
- ☐ Exceptional Cutouts

1. Trim the 12x12 Green Plain at 11 and 6”. Cut the 6x12 horizontally at 8 and 4”. Trim the 5x12 horizontally at 11 and 7”. Cut the 4x5 horizontally at 3”. Trim the 2x4 horizontally in half at 2”.

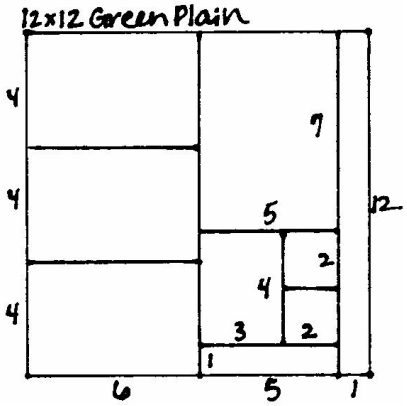

2. Cut the 12x12 White Plain at 6”. Trim the 6x12 horizontally at 7”.

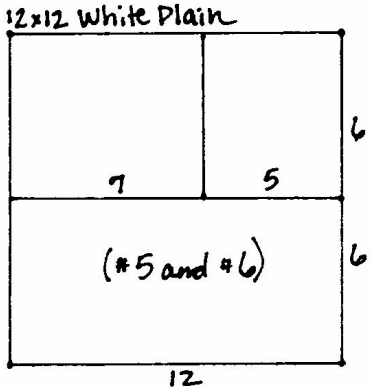

All rights reserved ©2008, Club Scrap, Inc.

Layout #5 and #6



- ☐ (2) 12x12 Topaz Foil Print
- ☐ (2) 8.5x11 Green Handmade
- ☐ 8.5x11 Light Aqua Print
- ☐ 8.5x11 White Plain
- ☐ 6x12 White Plain (From Layout #3 and #4)
- ☐ 4x12 Green Plain (From Layout #1 and #2)
- ☐ Exceptional Cutouts

1. Trim the 8.5x11 Light Aqua Print horizontally at 10.5 and 6.25". Cut the 6.25x8.5 horizontally at 4.25". Trim the 4.25x8.5 horizontally at 6.25".

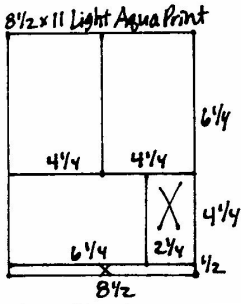

2. Cut the 8.5x11 White Plain horizontally at 10 and 6". Trim the 6x8.5 horizontally at 8 and 4". Cut the 4x8.5 horizontally at 6".

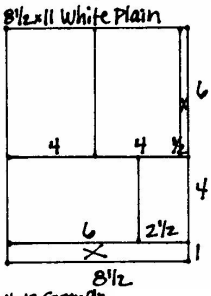

3. Trim the 4x12 Green Plain horizontally at 6".

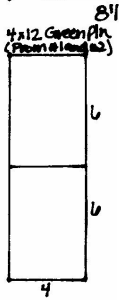

All rights reserved ©2008, Club Scrap, Inc.